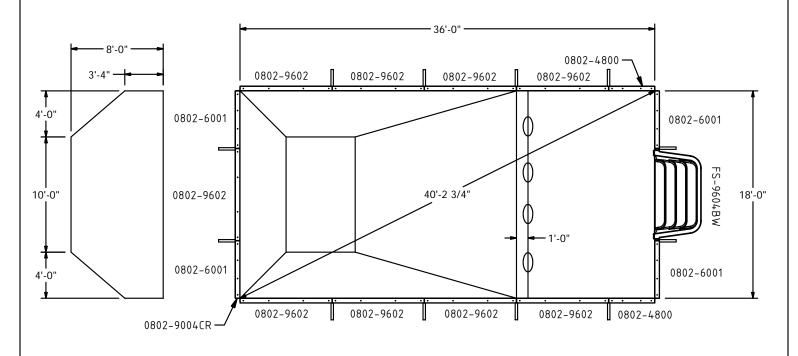
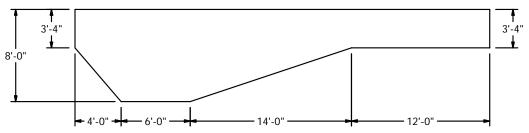
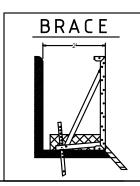
US GAL: 21,600





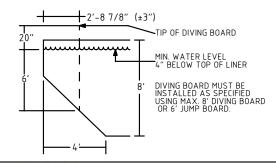
MATERIALS		
QTY	PART #	DESCRIPTION
1	FS-9604BW	Fbg Stp 8' Straight 4Trd
2	ST2-4800	Panel 48" (2" Flange)
4	ST2-6001	Panel 60" - 1 Rib (2" Flange)
9	ST2-9602	Panel 96" - 2 Ribs (2" Flange)
1	ST2-9004CR	Panel 90 Deg - 4 Set
12	ST-1018NAB	Non-Adjustable Brace
12	ST-1020ENB	Embedded Nut Brc
12	ST-1006DS	Deck Support
1	HW-2002	Hdw Steel/Rrd Kit

COPING		
QTY	PART #	DESCRIPTION
1	HW-2012	Hdw No-Diving Plate (7/Bag)
1	HW-1007	Hdw 12x1" Tek Screws - 100/Box
1	AT-1001W	Alu Txt Clips Wht - 15/Bag
1	AT-1446W	Alu Txt 12' Bull Std-Str Wht-6/Box
1	AT-1441W	Alu Txt 12' Bull Std-Str Wht-1/Box
1	AT-9601W	Alu Txt 8' Bull Std-Str Wht-1/Box
1	AT-9004CRW	Alu Txt 90Dg-1'x1'Bull-CRWt-4/Box



## SPECIFICATIONS NSPI

## THIS IS DESIGNATED UNDER NSPI STANDARDS AS A TYPE II POOL



## G PANGER: DIVING MAY RESULT IN SERIOUS -IT IS RECOMMENDED TO NOT INSTALL DIVING BOARDS AND/OR SLIDING EQUIPMENT ON RESIDENTIAL POOLS. If divining boards and/or stiding equipment is installed by the contracto such diving boards and stiding equipment MUST BE INSTALLED WITHIN THE GUIDELINES ESTABLISHED BY ANSI/NSPU/ASPA RECOMMENDED STANDTARDS, AND IN ACCORDANCE WITH ALL APPLICABLE STATE AND LOCAL CODES AND REGULATIONS.

## NOTES

- 1. All dimensions given are finished dimensions. The construction methods illustrated here are suggestions and apply only to normal ground conditions. There may be additional precautions and/or methods of construction. The responsibility is the contractor's
- 2. All pools are designed consistent to the guidelines established by NSPI's publication, "Standards for Residential Pools". All pools must be constructed to these standards and your local building codes.
- 3. A safety line, with buoys, is to be permanently attached 1'-0" to the shallow side of the point of first slope change. Different methods and precautions may be dictated by various ground conditions. This is to be determined by and is the responsibility of the contractor who is not an agent of the manufacturer of the comparts.
- 4. Installation is to be done in accordance with all federal, state and local building codes, as well as A.N.S.I/N.S.P.I suggested standards. Bottom specifications must meet or exceed A.N.S.I/N.S.P.I/A.P.S.P recommended standards.

18' X 36' RECTANGLE - 90 DEG

DWG NO: BW-004-02 PAGE: 1 OF 1 DATE: 1/5/2012

Signage must be permanantly attached around the perimeter of the pool.