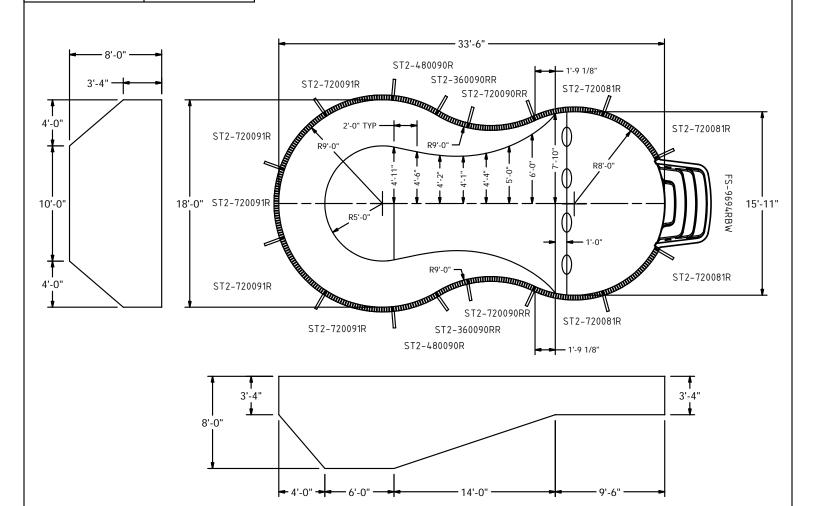
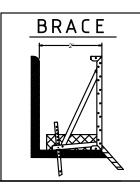
US GAL: 20,000



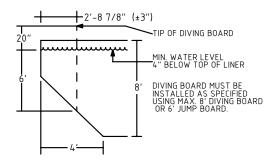
MATERIALS		
QTY	PART #	DESCRIPTION
1	FS-9694RBW	Fbg Stp 8'x9'RSit-Stp-4Td-Bull
2	ST2-360090RR	Panel 36" x 9'R Rev (2" Flange)
2	ST2-480090R	Panel 48" x 9'R (2" Flange)
4	ST2-720081R	Panel 72" x 8'R - 1 Rib (2" Flange)
2	ST2-720090RR	Panel 72" x 9'R Rev (2" Flange)
5	ST2-720091R	Panel 72" x 9'R - 1 Rib (2" Flange)
16	ST-1018NAB	Non-Adjustable Brace
16	ST-1020ENB	Embedded Nut Brc
16	ST-1006DS	Deck Support
1	HW-2002	Hdw Steel/Rrd Kit

#### DESCRIPTION QTY PART # Hdw No-Diving Plate (7/Bag) HW-2012 HW-1007 Hdw 12x1" Tek Screws - 100/Box Alu Txt Clips Wht - 15/Bag AT-1001W 1 AT-960094RW Alu Txt 8'x9'R Bull-Wht-4/Box AT-960091RW Alu Txt 8'x9'R Bull-Wht-1/Box Alu Txt 8'x8'R Bull-Wht-1/Box AT-960081RW AT-960091RRW Alu Txt 8'x9'R Rev Bull-Wht-1/Box



#### SPECIFICATIONS NSPI

#### THIS IS DESIGNATED UNDER NSPI STANDARDS AS A TYPE II POOL



### DANGER: DIVING MAY RESULT IN SERIOUS -IT IS RECOMMENDED TO NOT INSTALL DIVING BOARDS AND/OR SLIDING EQUIPMENT ON RESIDENTIAL POOLS. If diving boards and/or sliding equipment is installed by the contractor such diving boards and sliding equipment MUST BE INSTALLED WITHIN THE GUIDELINES ESTABLISHED BY ANSI/NSPI/ASPA RECOMMENDED STANDT ARDS, AND IN ACCORDANCE WITH ALL APPLICABLE STATE AND LOCAL CODES AND REGULATIONS.

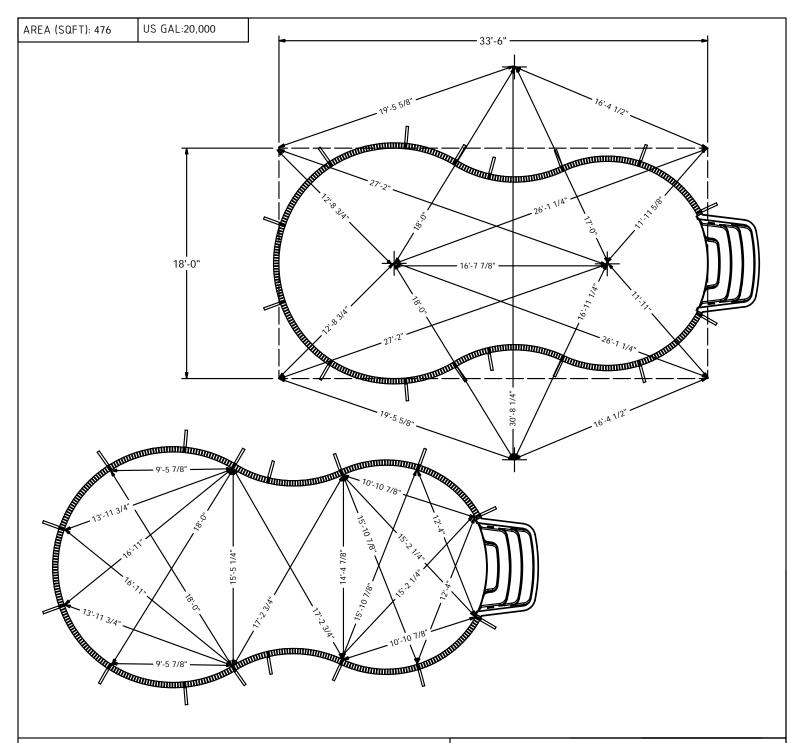
# NOTES

- 1. All dimensions given are finished dimensions. The construction methods illustrated here are suggestions and apply only to normal ground conditions. There may be additional precautions and/or methods of construction. The responsibility is the contractor's
- 2. All pools are designed consistent to the guidelines established by NSPI's publication, "Standards for Residential Pools". All pools must be constructed to these standards and your local building codes.
- 3. A safety line, with buoys, is to be permanently attached 1'-0" to the shallow side of the point of first slope change. Different methods and precautions may be dictated by various ground conditions. This is to be determined by and is the responsibility of the contractor who is not an agent of the manufacturer of the comparts.
- 4. Installation is to be done in accordance with all federal, state and local building codes, as well as A.N.S.I/N.S.P.I suggested standards. Bottom specifications must meet or exceed A.N.S.I/N.S.P.I/A.P.S.P recommended standards.

18' X 33'-6" FIGURE 8

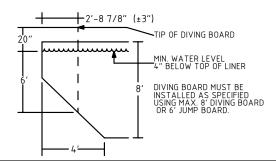
DWG NO: BW-080-02 DATE: 1/30/2012

Signage must be permanantly attached around the perimeter of the pool.



# NSPI SPECIFICATIONS

## THIS IS DESIGNATED UNDER NSPI STANDARDS AS A TYPE II POOL



# NO DIVING RESULT IN SERIOUS Signage must be permanantly attached around the perimeter of the pool.

-IT IS RECOMMENDED TO NOT INSTALL DIVING BOARDS AND/OR SLIDING EQUIPMENT ON RESIDENTIAL POOLS. If diving boards and/or sliding equipment is installed by the contractor, such diving boards and sliding equipment MUST BE INSTALLED WITHIN THE GUIDELINES ESTATE AND TARDS, AND IN ACCORDANCE WITH ALL APPLICABLE STATE AND LOCAL CODES AND REGULATIONS.

## NOTES

- All dimensions given are finished dimensions. The construction methods illustrated here are suggestions and apply only to normal ground conditions. There may be additional precautions and/or methods of construction. The responsibility is the contractor's
- 2. All pools are designed consistent to the guidelines established by NSPI's publication, "Standards for Residential Pools". All pools must be constructed to these standards and your local building codes.
- 3. A safety line, with buoys, is to be permanently attached 1'-0" to the shallow side of the point of first slope change. Different methods and precautions may be dictated by various ground conditions. This is to be determined by and is the responsibility of the contractor who is not an agent of the manufacturer of the comparts.
- 4. Installation is to be done in accordance with all federal, state and local building codes, as well as A.N.S.I/N.S.P.I suggested standards. Bottom specifications must meet or exceed A.N.S.I/N.S.P.I/A.P.S.P recommended standards.

18' X 33'-6" FIGURE 8

DWG NO: BW-080-02 REV: - PAGE: 2 0F 2 DATE: 1/30/2012